













#### **Resources & Knowledge**

- Over 10 Handbooks about Real Estate
- Designations













#### **Associations & Reach**

- 9500 people in total over 7 years
- NAR & Washington Realtors & 20+ Associations







Population of 3,396,788

19th Largest Country in the World

Median Age: 26

**Currency: Mongolian Tugrik** 

Languages: Mongolian, English















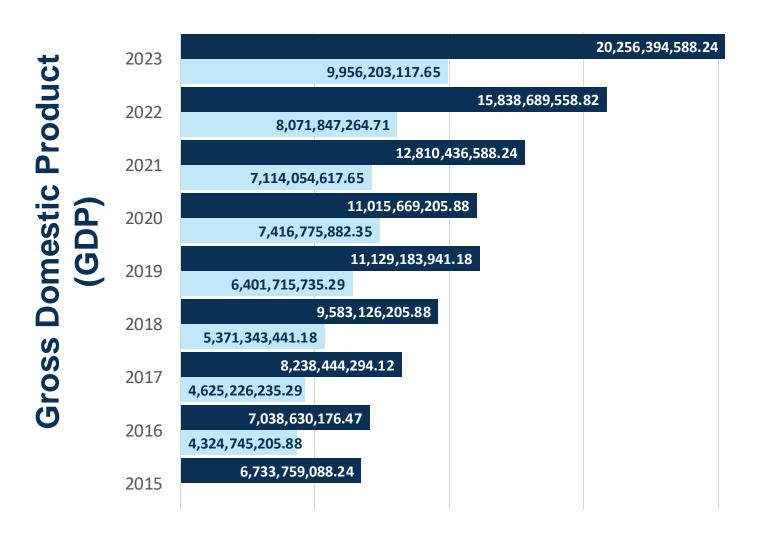



### TOP INVESTING COUNTRIES














As of 2023, Mongolia's GDP reached **20 billion USD**, which is a **27.9%** increase from the previous year.

The construction sector accounts for **3%** of the total GDP.



### **Key Development Plan**

(2024-2030)

Satellite cities will be developed around Ulaanbaatar



## **Major Projects**

**Future Initiatives** 



- **Energy**5th Power & Heating Plant
- Infrastructure

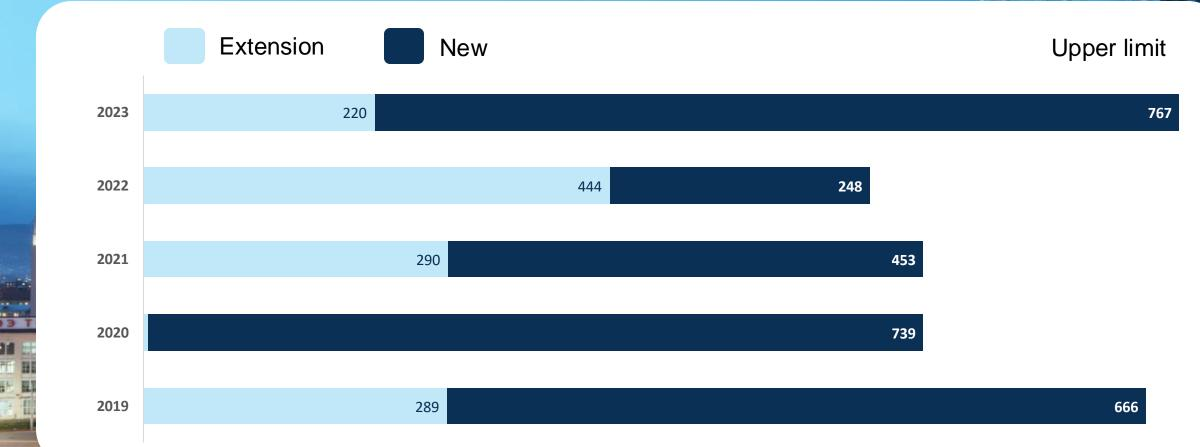
  Metro and BLRT system
- Housing
   Affordable housing and urban redevelopment
- Transportation
   Sustainable mobility initiatives





**NEWLY ISSUED CONSTRUCTION SPECIAL PERMIT** 







NEWLY ISSUED CONSTRUCTION SPECIAL PERMIT





332

ongoing housing project for

60,536

families



2024 Q2

AVG. PRICE OF NEW APARTMENTS:

Sale price per 1 sq.m

\$1,157.50

Average size

47.90 sq.m

AVG. PRICE OF SECONDARY MARKET:

Sale price per 1 sq.m

\$1,086.40

Average size

50 sq.m

**RENT:** 

Avg. price per 1 sq.m

\$9.35



AVERAGE PRICES FOR Q2 2024



### House

Sale price per 1 sq.m

\$1,481.40

Average size

153.49 sq.m



### Office space

Sale price per 1 sq.m

\$1,723.70

Rent price per 1 sq.m

\$15.71



### **Commercial space**

Sale price per 1 sq.m

\$2,058.80

Rent price per 1 sq.m

\$20.75



3

### **AVERAGE LAND PRICE**





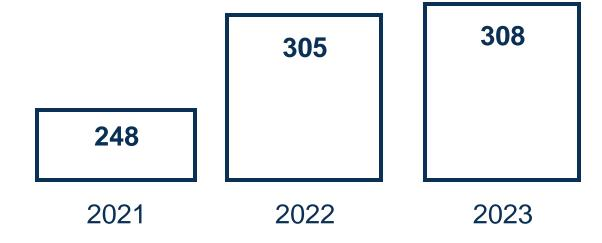
LISTING & TRANSACTION PROCESS & MLS

### REAL ESTATE BROKERAGE SECTOR

308

brokerages in this sector that are licensed by the Financial Regulatory Commission.

Since **2022**, the number of licensed real estate brokerages has increased by **3**, with **98.7**% of them operating in Ulaanbaatar.



# REAL ESTATE SALE AND PURCHASE AGREEMENTS FOR 2023 BY NUMBER OF AGREEMENTS



Total Real Estate
Sold in 2023 =
Registered with the
General Authority
for State
Registration

(100%)

**USD 3.73 billion** 

57,342 agreements



#### **FSBO**

(82%)

**USD 3 billion** 

46,999 agreements



#### **Through a Brokerage**

Registered with the Financial Regulatory Commission

(18%)

**USD 0.67 billion** 

10,343 agreements



# **RE/MAX Mongolia**

(88%)

9,076 agreements



# Other Brokerages

(12%)

1,204 agreements

#### **TRANSACTIONS**



### APARTMENT/HOUSE/OFFICE

#### **Process:**

Realtor/Agent → Notary → State Registry Office

#### **Timeline:**

Transaction completed in 3 days




### **LAND**

#### **Process:**

Realtor/Agent → Notary → State Registry Office Timeline:

Transaction completed in **3 days** for **ownership** Transaction completed in **1-3 months** for **lease** 



### TAX INFORMATION



#### FOR REAL ESTATE TRANSACTIONS

The Seller: The Buyer:

2% Tax

No Tax







### **INVESTMENT OPPORTUNITIES**

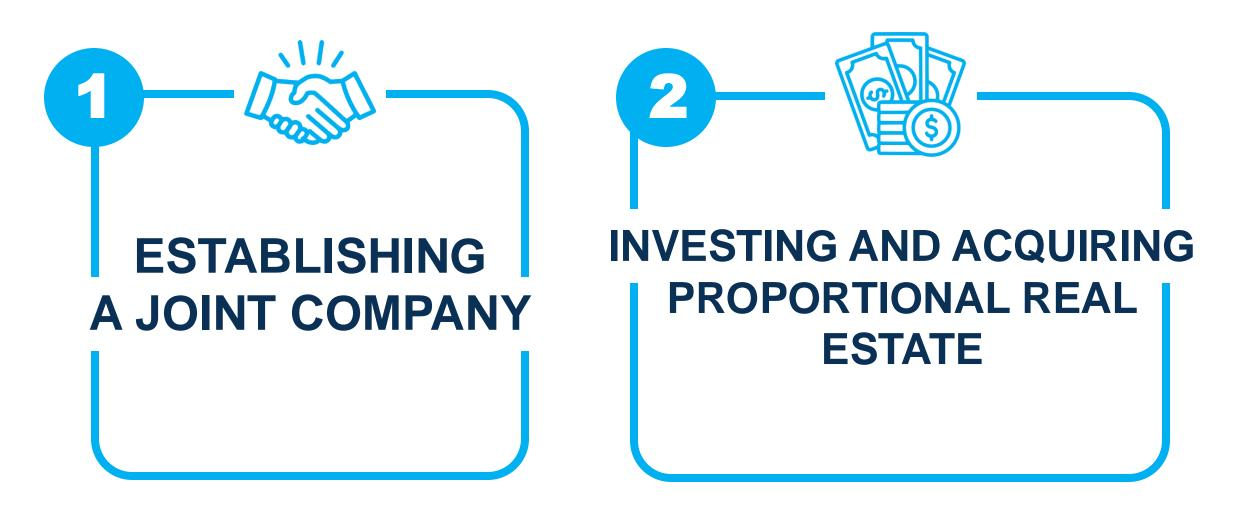
#### FORMS OF INVESTMENT IN REAL ESTATE PROJECTS



- 1. Owner or Lender
- Classic Real Estate Investment Option:Public, Open Fund or REIT
- Classic Real Estate Investment Option: Private, Closed Fund
- 4. Real Estate Investment Funds

### **INVESTMENT OPPORTUNITIES**

Owner or Lender



### **INVESTMENT OPPORTUNITIES**

Owner or Lender

## BUY AND SELL AFTER 1 YEAR

**Expected ROI:** 

15-18% after 1 year

### **BUY-TO-LET**

## **Expected Returns:**

Rental Income:

8-10% per year
Property Value Appreciation:
Additional value growth
over the year

